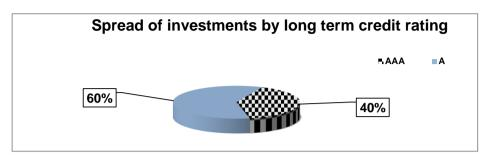
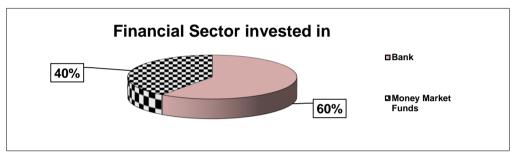
## **IN-HOUSE INVESTMENT POSITION AS AT 31st DECEMBER 2020**

## **INVESTMENTS - SECURITY AND LIQUIDITY**

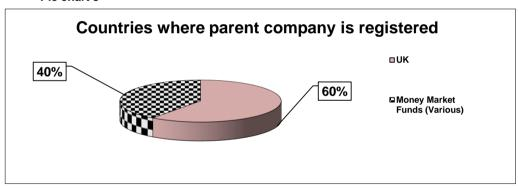
## Pie chart 1



Pie chart 2



Pie chart 3



Pie chart 4

